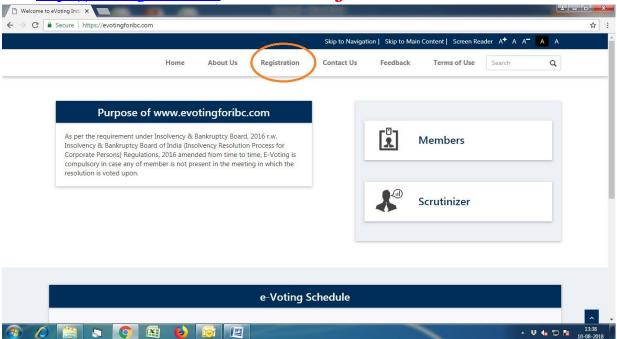
LINKSTAR INFOSYS PRIVATE LIMITED

TUTORIALS FOR USE OF E-VOTING SERVICE

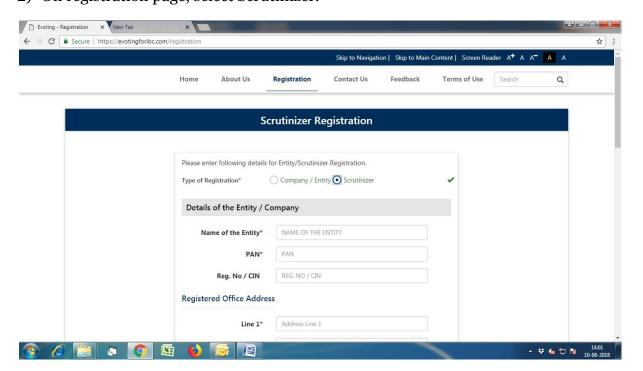
SCRUTINIZER REGISTRATION

Scrutinizer refers to the person who will be carrying out the e-voting process for Company under CIRP. The scrutinizer may be an Insolvency Professional or Insolvency Professional Entity. For the registration as scrutinizer, follow the process given hereinunder.

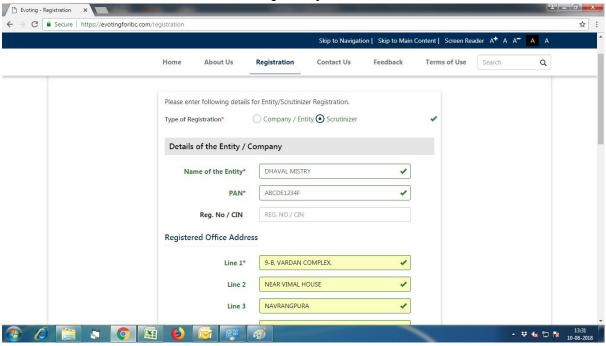
1) Visit https://evotingforibc.com and click on *Registration*.



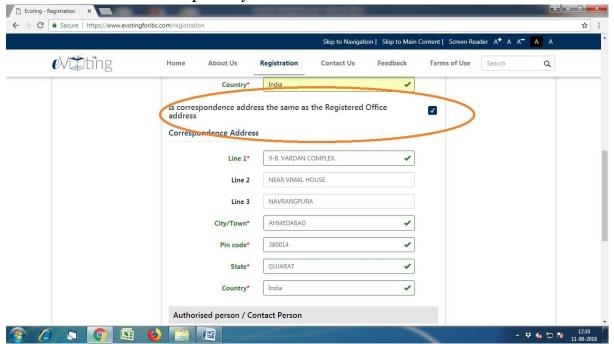
2) On registration page, select Scrutinizer.



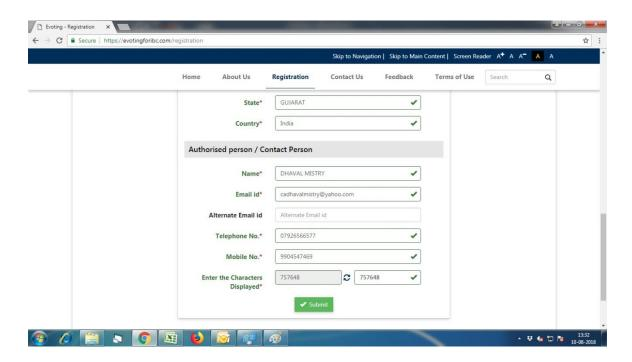
3) Fill the requisite details of the Scrutinizer in the form. In the form "*" mark details which denotes the detail is compulsory to be filled.



4) Fill the address details of the registered office of the Scrutinizer and if the correspondence address is same as the registered address of the Scrutinizer, then check the given box as the same address otherwise, fill the detail of communication address separately.



5) Fill the detail of Authorised Representative of the Company including the valid email id and mobile number. Please note that e-mail id that you enter is valid one and you have access to that e-mail. LIPL will send the confirmation e-mail on that email id.



6) Finally, click on *submit* and you will be directed to the print registration form. Take print out of that form. You need to seal and sign that registration form and send us the scan copy to our email id: info@evotingforibc.com for approval at our side. Once LIPL will receive the duly signed form through email, LIPL will approve the Scrutinizer Registration. After the approval, the email will be sent to the registered e-mail id mentioned in the firm including their Log-in credentials.

